

DAILY SPICES REPORT

10 Jul 2025

- JEERA
- DHANIYA
- TURMERIC



Kedia Stocks & Commodities Research Pvt. Ltd.





NCDEX Future Market Update

Commodity	Expiry	Open	High	Low	Close	% Change
TURMERIC	20-Aug-25	13,206.00	13,348.00	13,204.00	13,300.00	0.97
TURMERIC	20-Oct-25	13,620.00	13,650.00	13,452.00	13,566.00	0.50
JEERA	18-Jul-25	19,550.00	19,675.00	19,550.00	19,650.00	0.49
JEERA	20-Aug-25	19,790.00	19,895.00	19,710.00	19,845.00	0.48
DHANIYA	18-Jul-25	7,284.00	7,450.00	7,256.00	7,440.00	2.51
DHANIYA	20-Aug-25	7,348.00	7,510.00	7,328.00	7,498.00	2.26

Spot Market Update

Commodity	Place	Price	% Chg
Jeera	उंझा	20,190.20	0.04
Jeera	जोधपुर	21,450.00	2.14
Dhaniya	गोंडल	7,374.60	0.15
Dhaniya	कोटा	7,830.75	0.06
Turmeric (Unpolished)	निजामाबाद	13,329.65	-1.21
Turmeric (Farmer Polished)	निजामाबाद	14,057.60	-1.7

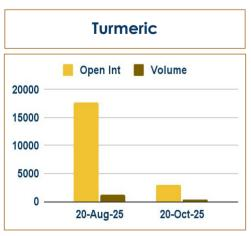
Currency Market Update

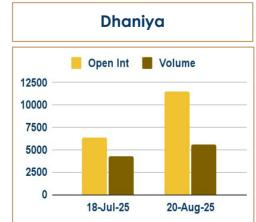
Currency	Country	Rates
USDINR	India	85.60
USDCNY	China	7.18
USDBDT	Bangladesh	121.48
USDHKD	Hongkong	7.85
USDMYR	Malaysia	4.25
USDAED	UAE	3.67
EURUSD	Europe	1.17

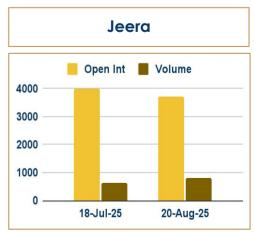
Open Interest Snapshot

Commodity	Expiry	% Change	% Oi Change	Oi Status
TURMERIC	20-Aug-25	0.97	-1.28	Short Covering
TURMERIC	20-Oct-25	0.50	3.57	Fresh Buying
JEERA	18-Jul-25	0.49	-5.75	Short Covering
JEERA	20-Aug-25	0.48	11.59	Fresh Buying
DHANIYA	18-Jul-25	2.51	-16.36	Short Covering
DHANIYA	20-Aug-25	2.26	14.46	Fresh Buying

OI & Volume Chart







Page No. 2











Technical Snapshot



BUY JEERA JUL @ 19500 SL 19200 TGT 19800-20000. NCDEX

Spread JEERA AUG

195.00

Observations

Jeera trading range for the day is 19510-19750.

Jeera gains on strong export demand and easing geopolitical concerns.


However upside seen limited due to weak domestic and export demand post retail season.

Total arrivals witnessed a marginal increase to 12,000 bags (55 kg each) as against 11,800 bags on the previous day.

In Unjha, a major spot market, the price ended at 20190.2 Rupees gained by 0.04 percent.

Trading Levels

Commodity	Expiry	Close	R2	R1	PP	\$1	S2
JEERA	18-Jul-25	19,650.00	19750.00	19710.00	19630.00	19590.00	19510.00
JEERA	20-Aug-25	19,845.00	20000.00	19930.00	19820.00	19750.00	19640.00







Technical Snapshot



BUY DHANIYA JUL @ 7400 SL 7300 TGT 7500-7600. NCDEX

Spread

DHANIYA AUG-JUL

58.00

Observations

Dhaniya trading range for the day is 7188-7576.

Dhaniya prices gains due to shortage of good quality stocks in the market.

Total coriander arrivals rose to 14,100 bags (each 40 kg) as against 13,100 bags in the previous session.

A large amount of old stock coming into the market as well as new crop weighed on prices.

In Gondal, a major spot market, the price ended at 7374.6 Rupees gained by 0.15 percent.

Trading Levels

Commodity	Expiry	Close	R2	R1	PP	\$1	\$2
DHANIYA	18-Jul-25	7,440.00	7576.00	7508.00	7382.00	7314.00	7188.00
DHANIYA	20-Aug-25	7,498.00	7628.00	7564.00	7446.00	7382.00	7264.00









Technical Snapshot



BUY TURMERIC AUG @ 13200 SL 13000 TGT 13500-13700. NCDEX

Spread

URMERIC OCT-AUG

266.00

Observations

Turmeric trading range for the day is 13140-13428.

Turmeric gains on short covering after prices dropped due to expected increase in acreage

Turmeric acreage is expected to increase by 15-20% this season, supported by low competitive crop prices.

In April 2025 around 14,956.80 tonnes were exported as against 14,109.10 tonnes in April 2024 showing a rise of 6%.

In Nizamabad, a major spot market, the price ended at 14057.6 Rupees dropped by -1.7 percent.

Trading Levels

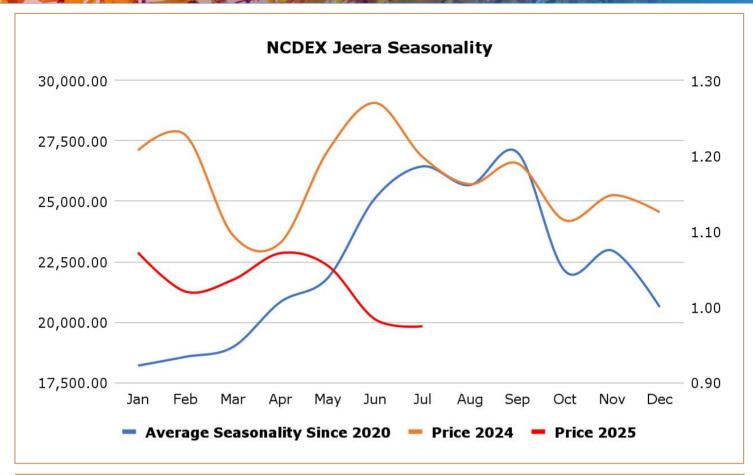
Commodity	Expiry	Close	R2	R1	PP	\$1	S2
TURMERIC	20-Aug-25	13,300.00	13428.00	13364.00	13284.00	13220.00	13140.00
TURMERIC	20-Oct-25	13,566.00	13754.00	13660.00	13556.00	13462.00	13358.00

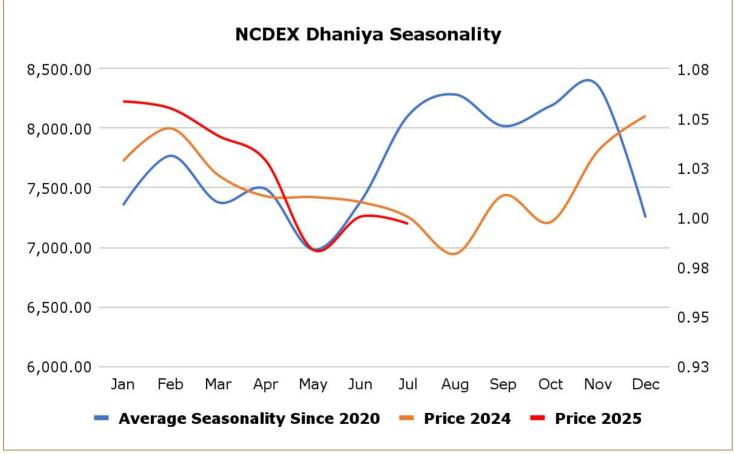














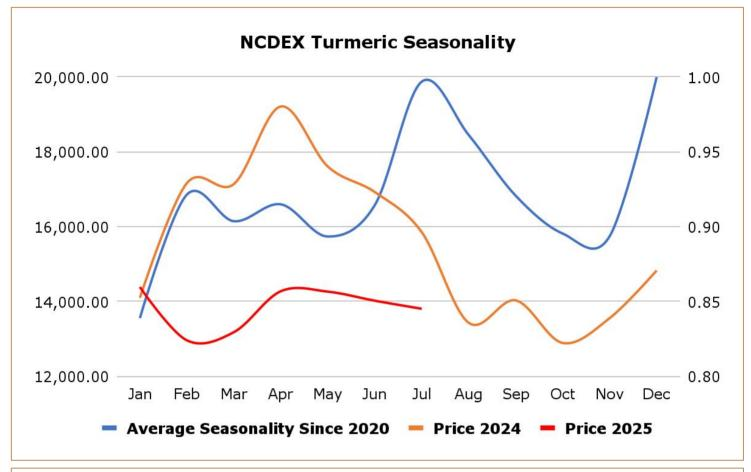


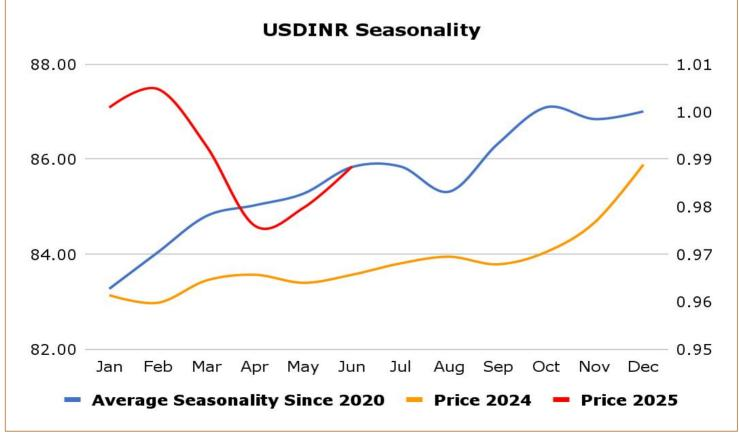


















This Report is prepared and distributed by Kedia Stocks & Commodities Research Pvt Ltd. Our SEBI REGISTRATION NUMBER - INH000006156. for information purposes only. The recommendations, if any, made herein are expressions of views and/or opinions and should not be deemed or construed to be neither advice for the purpose of purchase or sale through KSCRPL nor any solicitation or offering of any investment /trading opportunity. These information/opinions/ views are not meant to serve as a professional investment guide for the readers. No action is solicited based upon the information provided herein. Recipients of this Report should rely on information/data arising out of their own investigations. Readers are advised to seek independent professional advice and arrive at an informed trading/investment decision before executing any trades or making any investments. This Report has been prepared on the basis of publicly available information, internally developed data and other sources believed by KSCRPL to be reliable. KSCRPL or its directors, employees, affiliates or representatives do not assume any responsibility for or warrant the accuracy, completeness, adequacy and reliability of such information/opinions/ views. While due care has been taken to ensure that the disclosures and opinions given are fair and reasonable, none of the directors, employees, affiliates or representatives of KSCRPL shall be liable for any direct, indirect, special, incidental, consequential, punitive or exemplary damages, including lost profits arising in any way whatsoever from the information/opinions/views contained in this Report. The possession, circulation and/or distribution of this Report may be restricted or regulated in certain jurisdictions by appropriate laws. No action has been or will be taken by KSCRPL in any jurisdiction (other than India), where any action for such purpose (s) is required. Accordingly, this Report shall not be possessed, circulated and/ or distributed in any such country or jurisdiction unless such action is in compliance with all applicable laws and regulations of such country or jurisdiction. KSCRPL requires such a recipient to inform himself about and to observe any restrictions at his own expense, without any liability to KSCRPL. Any dispute arising out of this Report shall be subject to the exclusive jurisdiction of the Courts in India.



KEDIA STOCKS & COMMODITIES RESEARCH PVT LTD

Mumbai, India

SEBI REGISTRATION NUMBER - INHO00006156

For more details, please contact: +91 93234 06035 / 96195 51022

Email: info@kediaadvisory.com